NOW LEASING **3165 NW YEON AVENUE** PORTLAND, OREGON

RETAIL SPACE WITH DRIVE-THRU | FORMER US BANK BRANCH

LOCATION 3165 NW Yeon Avenue | Portland OR


AVAILABLE SPACE 4,414 SF with drive-thru

ASKING RATE Call for Details

TRAFFIC COUNTS NW Yeon Ave - 35,079 ADT ('22)

HIGHLIGHTS

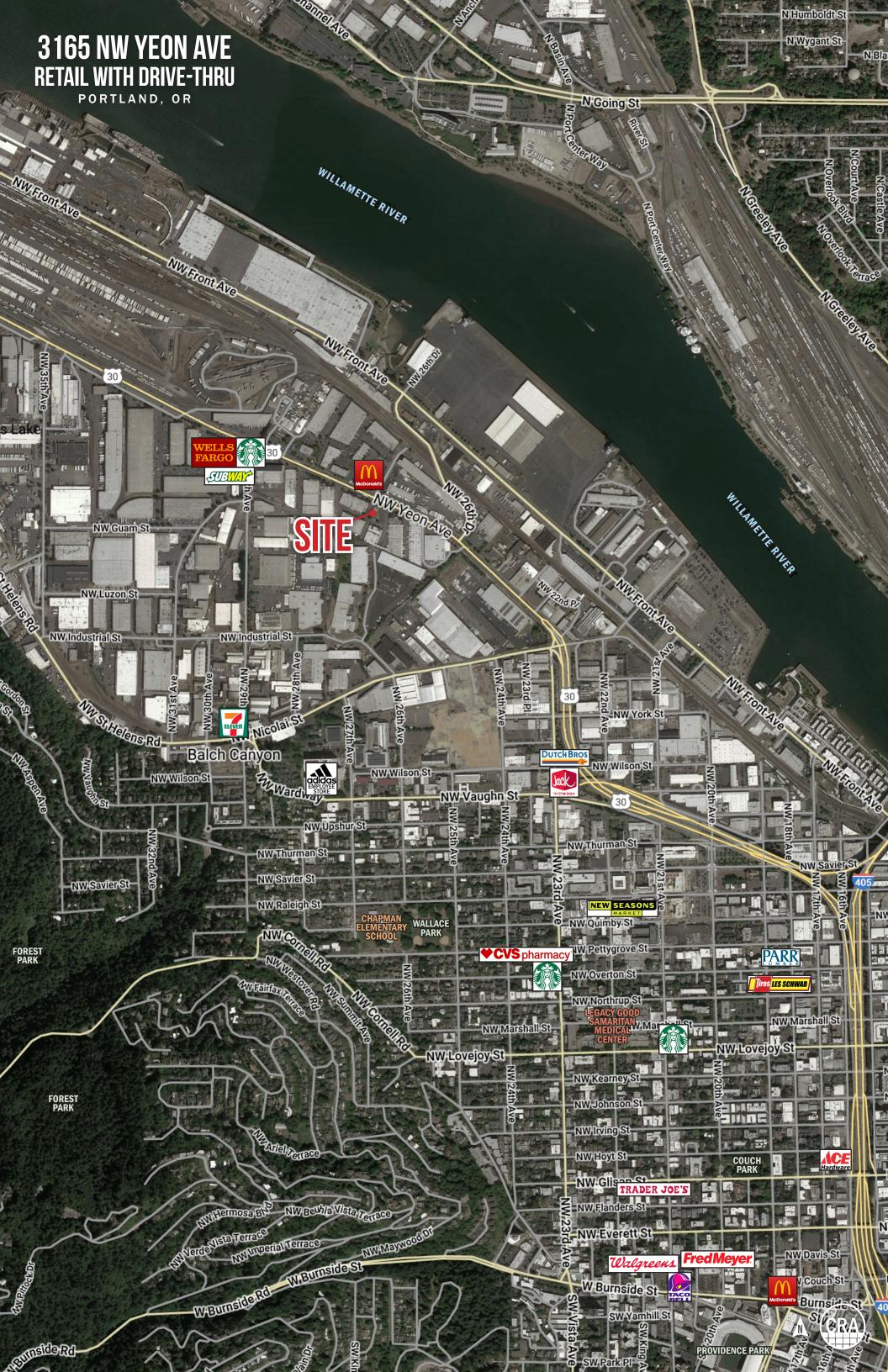
- Site includes a drive-thru and has ample parking
- Freestanding pylon sign available
- Located within the Davis Industrial Park in the heart of Portland's heavy industrial area
- Only a few minutes drive from downtown Portland



PACTRUST Pacte Reality Associates. L.P.



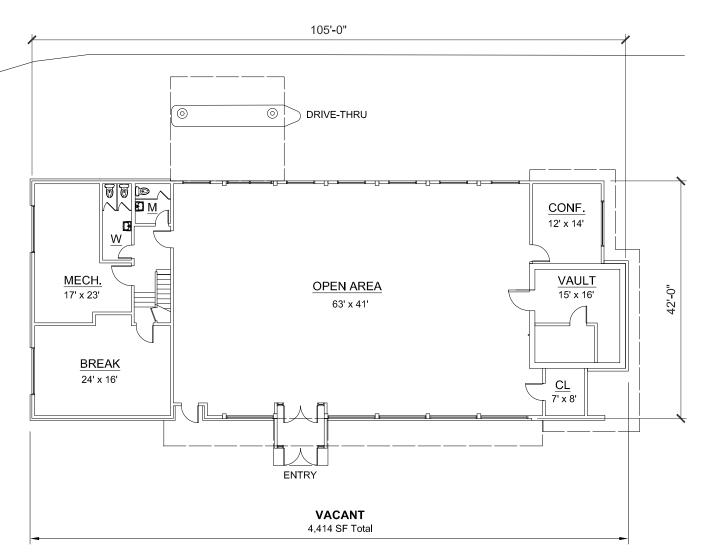
Jeff Olson 503.957.1452 | jeff@cra-nw.com Kelli Maks 503.680.3765 | kelli@cra-nw.com 503.274.0211 www.cra-nw.com



3165 NW YEON AVE RETAIL WITH DRIVE-THRU

PORTLAND, OR









3165 NW YEON AVE RETAIL WITH DRIVE-THRU

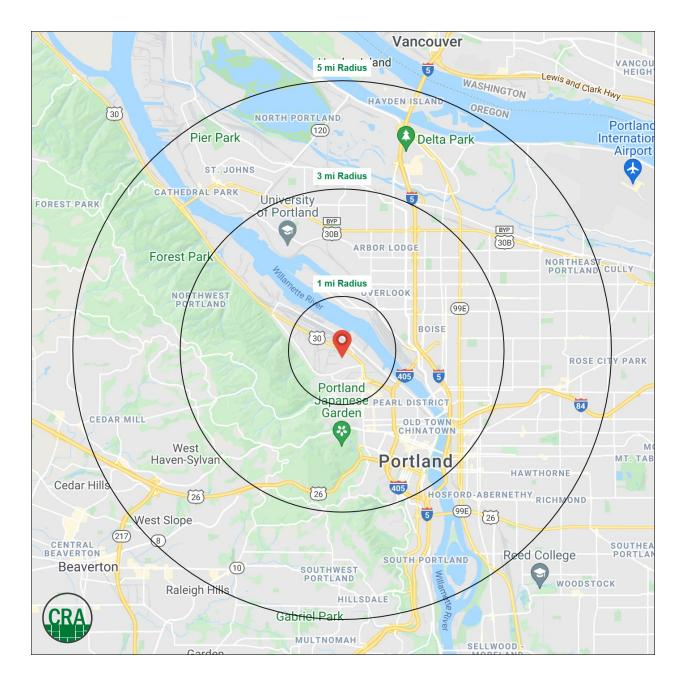
PORTLAND, OR

DEMOGRAPHIC S	SUMMARY
---------------	---------

Source: Regis – SitesUSA (2023)	1 MILE	3 MILE	5 MILE
Estimated Population 2023	7,097	149,249	360,453
Projected Population 2028	8,054	156,888	374,908
Average HH Income	\$143,119	\$134,580	\$147,269
Total Businesses	1,453	17,661	33,279
Total Employees	19,283	185,734	290,558
Daytime Demographics 16+	20,912	227,563	386,219

20,912 Daytime Demographics 16+ 1 MILE RADIUS \$143,119

Average Household Income 1 MILE RADIUS



Summary Profile

2010-2020 Census, 2023 Estimates with 2028 Projections Calculated using Weighted Block Centroid from Block Groups



Lat/Lon: 45.5447/-122.7059

3165 NW Yeon Ave	1 mi	3 mi	5 mi
Portland, OR 97210	radius	radius	radius
Population			
2023 Estimated Population	7,097	149,249	360,453
2028 Projected Population	8,054	156,888	374,908
2020 Census Population	6,710	149,131	361,240
2010 Census Population	4,686	121,523	308,715
Projected Annual Growth 2023 to 2028	2.7%	1.0%	0.8%
Historical Annual Growth 2010 to 2023	4.0%	1.8%	1.3%
2023 Median Age	39.2	37.3	38.1
Households			
2023 Estimated Households	3,963	76,270	170,796
2028 Projected Households	4,583	80,625	180,056
2020 Census Households	3,708	75,543	169,184
2010 Census Households	2,607	59,663	141,959
Projected Annual Growth 2023 to 2028	3.1%	1.1%	1.1%
Historical Annual Growth 2010 to 2023	4.0%	2.1%	1.6%
Race and Ethnicity			
2023 Estimated White	78.6%	71.5%	73.7%
2023 Estimated Black or African American	2.1%	7.3%	5.8%
2023 Estimated Asian or Pacific Islander	8.0%	8.4%	7.8%
2023 Estimated American Indian or Native Alaskan	0.5%	0.8%	0.8%
2023 Estimated Other Races	10.8%	12.0%	11.9%
2023 Estimated Hispanic	8.8%	11.5%	10.9%
Income			
2023 Estimated Average Household Income	\$143,119	\$134,580	\$147,269
2023 Estimated Median Household Income	\$118,260	\$97,794	\$108,232
2023 Estimated Per Capita Income	\$80,274	\$69,391	\$70,171
Education (Age 25+)			
2023 Estimated Elementary (Grade Level 0 to 8)	1.3%	1.5%	1.7%
2023 Estimated Some High School (Grade Level 9 to 11)	1.4%	2.0%	2.0%
2023 Estimated High School Graduate	3.4%	10.9%	10.2%
2023 Estimated Some College	14.8%	16.3%	16.7%
2023 Estimated Associates Degree Only	2.7%	5.3%	5.3%
2023 Estimated Bachelors Degree Only	43.1%	37.3%	37.3%
2023 Estimated Graduate Degree	33.2%	26.6%	26.8%
Business			
2023 Estimated Total Businesses	1,453	17,661	33,279
2023 Estimated Total Employees	19,283	185,734	290,558
2023 Estimated Employee Population per Business	13.3	10.5	8.7
2023 Estimated Residential Population per Business	4.9	8.5	10.8

©2023, Sites USA, Chandler, Arizona, 480-491-1112 Demographic Source: Applied Geographic Solutions 4/2023, TIGER Geography - RS1

This report was produced using data from private and government sources deemed to be reliable. The information herein is provided without representation or warranty.

For more information, please contact:

JEFF OLSON 503.957.1452 | jeff@cra-nw.com KELLI MAKS 503.680.3765 | kelli@cra-nw.com

KNOWLEDGE

RELATIONSHIPS

EXPERIENCE



♀ 15350 SW Sequoia Parkway, Suite 198 • Portland, Oregon 97224
www.cra-nw.com
夕 503.274.0211

The information herein has been obtained from sources we deem reliable. We do not, however, guarantee its accuracy. All information should be verified prior to purchase/leasing. View the Real Estate Agency Pamphlet by visiting our website, <u>www.cra-nw.com/home/agency-disclosure.html</u>. CRA PRINTS WITH 30% POST-CONSUMER, RECYCLED-CONTENT MATERIAL.